Use of ISOE Database and website

Laure-Anne BELTRAMI ISOE European Technical Centre, CEPN

> ISOE International Symposium Kyoto, Japan - 24-26 October 2018



Introduction

- ISOE website and Database provide resources to perform benchmarking analyses at various levels and to request information from all ISOE users.
- This presentation will address the following aspects:
 - Documents available on ISOE website
 - Use of ISOE forum
 - Presentation of available ISOE contacts
 - Use of ISOE Database
 - Use of data extraction module



The ISOE Website (www.isoe-network.net)









Welcome to the ISOE Website

The Information System on Occupational Exposure (ISOE) System was created in 1992 to **provide a forum for radiation protection professionals** from nuclear electricity utilities and national regulatory authorities worldwide to **share dose** reduction information, operational experience and information to improve the optimisation of radiological protection at nuclear power plants.

8	Don't forget to login in order t access to restricted document and resources
1	Username
	Password
	emember Me
?	Forgotten password?

To request an account



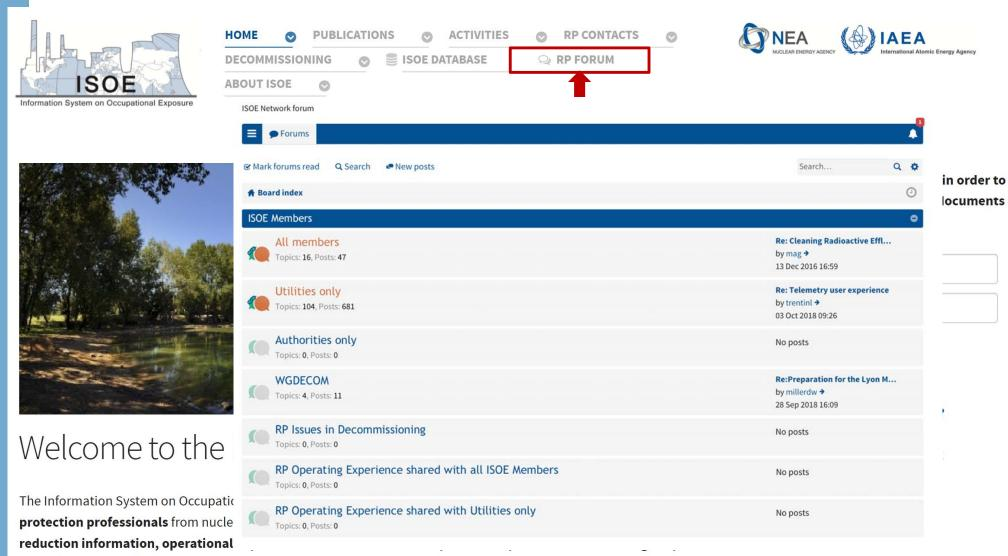
Examples of documents available on ISOE Website

- Proceedings:
 - Symposia classified by year or by theme
 - Workshops (Reactor cavity decon., EGSAM)
 - Topical sessions
- Annual country reports
- Information sheets
- Working groups reports
- Benchmarking reports (public or restricted)
- RP Experience reports (public or restricted)
- Plant information (SGR, RVHR, Zn injection)
- OpEx reports
- Thematic documents (Source Term management, Severe accident management, Reactor cavity decontamination)



at nuclear power plants.

ISOE RP Forum






Examples of requests on ISOE forum for Utilities only

- Telemetry user experience
- Special radiation shieldings for outages
- RCP operation practices during shutdown
- Mobile air radioactivity monitoring device alarm
- Management of alpha contamination
- Pre-use check of portable monitoring instruments









Welcome to the ISOE Website

The Information System on Occupational Exposure (ISOE) System was created in 1992 to **provide a forum for radiation protection professionals** from nuclear electricity utilities and national regulatory authorities worldwide to **share dose** reduction information, operational experience and information to improve the optimisation of radiological protection at nuclear power plants.

ISOE is jointly sponsored by the OECD Nuclear Energy Agency and the International Atomic Energy Agency.

Don't forget to login in order to access to restricted documents and resources

•	Useri	name	9

NEA NUCLEAR ENERG

<u>_</u>	Passwor
•	. 0001101

Remember Me

Log in

? Forgotten password?





Use of ISOE contacts

- Organisation of benchmarking visits examples with reports available on ISOE website:
 - EDF visit at Exelon corporate
 - Comanche Peak visit at Doel NPP
 - Japanese delegation visits to US plants (Fermi,Limerick, Susquehanna, Dresden, etc.)
- Sending of requests directly to National coordinators, Authorities or RPMs:
 - Example: Survey on the values and uses of the monetary value of the man.Sievert realised in 2017. Results published in ISOE ETC Information Sheet No. 61



Access to the ISOE Database





Content of the ISOE Database

- Dosimetric information from commercial NPPs in operation or in some stage of decommissioning, including:
 - annual collective dose for normal operation
 - maintenance/refuelling outage dose
 - forced outage dose
 - annual collective dose for certain tasks and worker categories
 - dose rates

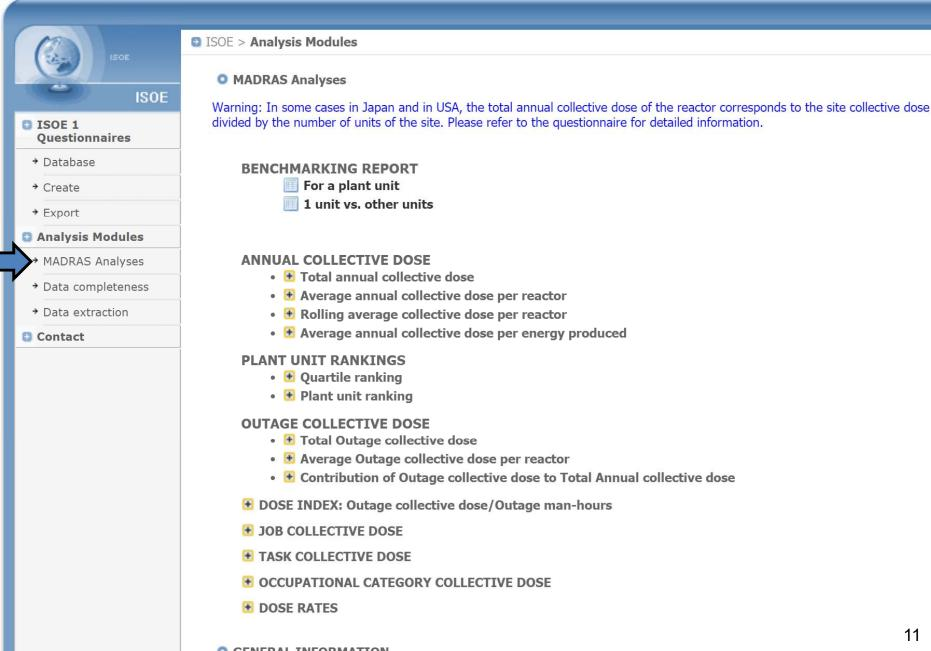


Database Analyses and Benchmarking

- Data available in database provides a solid basis for analyses on issues in operational RP such as dose trends, doses related to certain jobs and tasks, identification of good performance, etc.
- Several ways to use the database:
 - a) MADRAS analysis package : main trends in occupational exposure
 - b) Direct access to ISOE 1 questionnaires, including contact information and complementary data
 - Direct access to all the data available using the data extraction module



Database Analyses and Benchmarking





MADRAS Data Analysis Package

- A set of pre-defined data queries to facilitate analysis of main trends in occupational exposure, benchmarking between plants, sister units, etc.
 - Benchmarking at unit level
 - Annual collective dose
 - Outage collective dose
 - Plant unit ranking
 - Total annual collective dose vs. number of operating reactors
 - Total annual collective dose by reactor age
 - Job collective dose
 - Occupational category collective dose
 - Dose rates



Using ISOE Database as a Benchmarking Tool

Analyses at country or regional level:

Trends in Annual average collective dose per reactor / Annual total collective dose

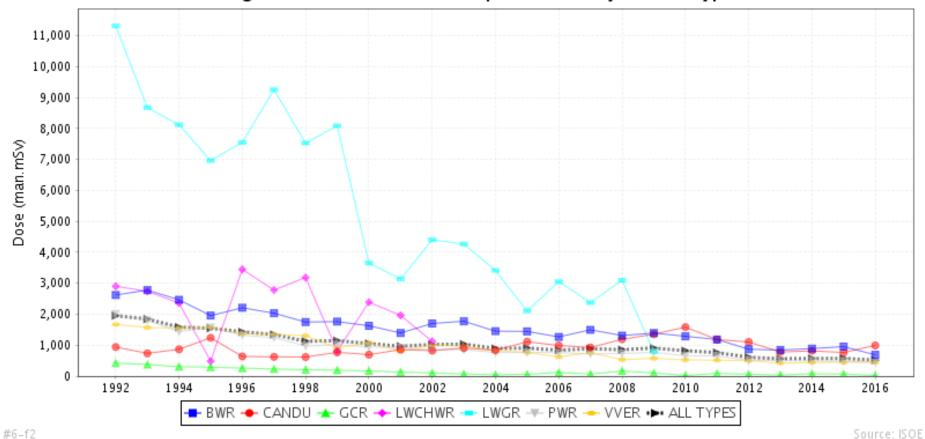
- Between countries or regions: by country/region for a given reactor type, or all reactors, including rolling average over several years
- Within a country: Specific unit versus another unit or by type of reactor
- Analyses at utility level:
 - Specific utility versus other utilities
 - Specific utility by reactor type
- Analyses at unit level
 - Specific unit versus another unit / sister group / reactor type
 - Benchmarking at the job and task level



Global Dose Trends by Reactor Type

The annual average collective dose per operating reactor has consistently decreased over the time period covered in by ISOE

Average annual collective dose per reactor by reactor type

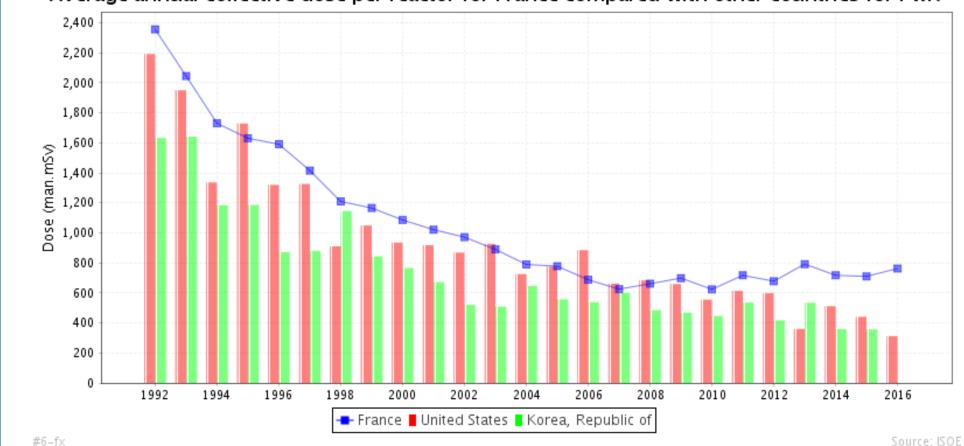




Country Dose Trends by Reactor Type (PWRs)

 For most countries, the annual average collective dose per operating reactor decreased over the time period

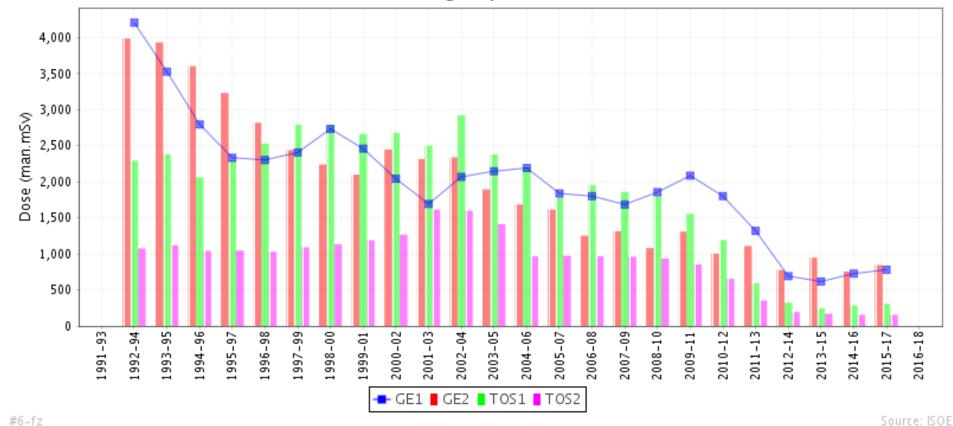
Average annual collective dose per reactor for France compared with other countries for PWR





Collective Dose Trends by Sister Unit Group Comparison Toshiba – General Electric reactors

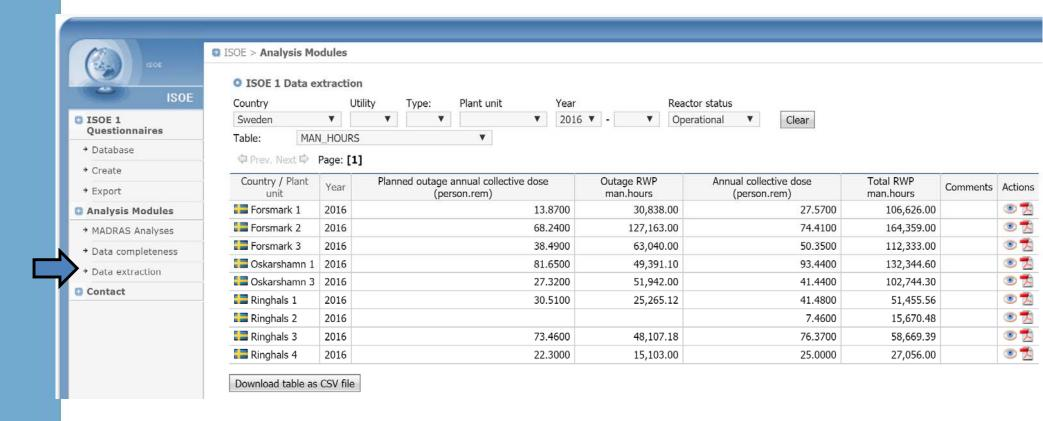
- **BWR reactors**: 1st and 2nd generation of Toshiba reactors shows globally lower dose than respective generations of General Electric reactors
 - 3-Year rolling average collective dose per reactor for GE1 compared with other sister unit groups



.



Data Extraction



Possibility to extract any type of data of the ISOE Operational and Shutdown Questionnaires in order to perform your own analyses



The ISOE Website and Database

Thank you for your attention!



For more information, please visit: www.isoe-network.net